CRITICAL COMMUNICATION SKILLS

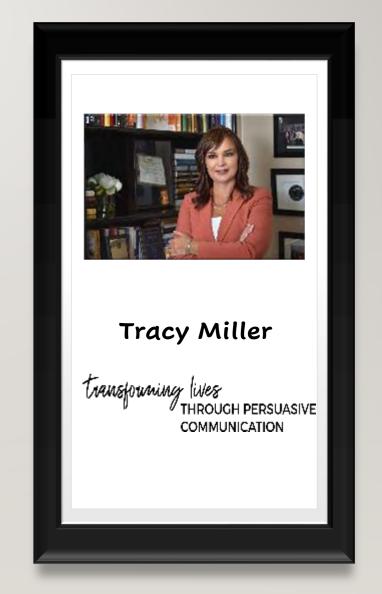
- Retired Prosecutor
- Communications Coach

Presentations & Interviews

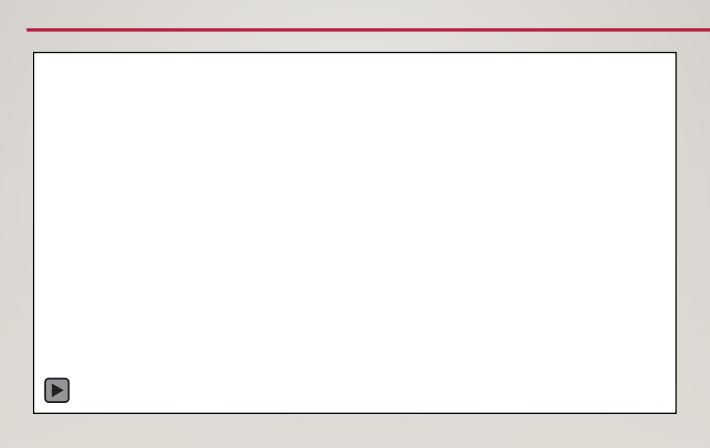
Team Building

Communication within the Organization

COURSES.TRACYMOTIVATES.COM



THE FEAR





STEP #1


What is your message?

• Who are they? • What are they feeling?

STEP #2

Know your audience





STEP #3

- Create your opener
- Surprise them!

Best day/would have done it for free

Worst day/saddest

What your kids think of your job

How your department helped someone


Challenge that you over came in career or personal life

Sample Openers

STEP # 4

Heart of the presentation

- Problem
- How You Will CollaborateTo Fix It
- Results



Step #5

MAKE THE ASK
WHAT DO YOU WANT *THEM* TO DO?

DELIVERY:

Podium

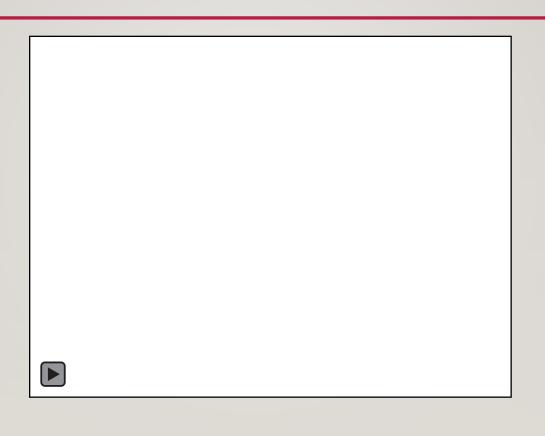
Voice volume and speed

Movement

PowerPoint/Visuals

Notes and Memorization

CLOSER: INSPIRE

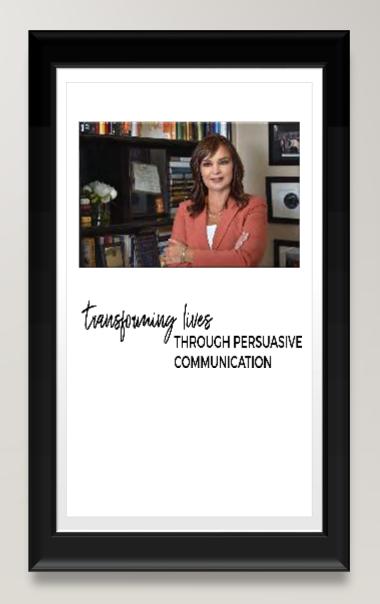


Eat the Cake!

CRITICAL COMMUNICATION SKILLS

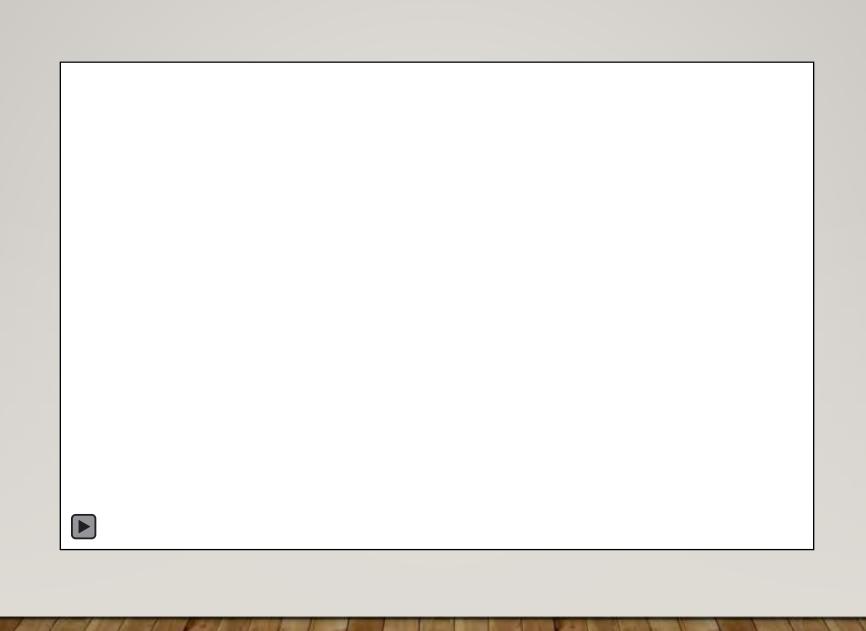
TRACY MILLER

COURSES.TRACYMOTIVATES.COM



LEAD

Effective Meetings



Conflict



Accountability







Sideways



PEER LEADERS COMMUNICATE SAME MESSAGE



EXPLAIN THE "WHY" AND CHECK BACK IN



Communications Coach | Tracy@tracymotivates.com

Made with PusterMyWail.com

AGE 7





CRITICAL COMMUNICATION SKILLS

- Retired Prosecutor
- Communications Coach

Presentations & Interviews

Team Building

Communication within the Organization

COURSES.TRACYMOTIVATES.COM

